

## Key features



The **MACH 4S** provide all features of an industrial printer with a wide application range.

The print mechanics and the chassis are made of high-quality materials and perfectly match in terms of shape and function.

The large, colored touchdisplay with self-explanatory symbols offers best operability.

Labels and ribbons are easy to insert from the front.

The centered material guide eliminates any need of adjustments.

The hightech electronic board integrates all the needed interfaces as standard and is ready for any connection.

- reliable and fast printing
- accurate imprint
- compact, appealing design
- easy operation
- little footprint

Sample applications:

#### **PCB** labels

When only little space is available – smallest label size 5 x 5 mm

#### Type plates

Pin sharp fonts, graphics and barcodes up to 600 dpi

#### Cardboard box and pallet labels

up to a passage width of 120 mm







## **Types**



#### 1.1 Type B with tear-off edge

for printing on all materials that are wound on rolls or reels or fanfold.

Label printer		MACH	14.35	MAC	H 4S
Printable resolution	dpi	203	300	300	600
Print speed	up to mm/s	300	300	300	150
Print width	up to mm	104	108.4	105.7	105.7



### 1.2 Type P with peel-off function

for printing on all materials that are wound on rolls or reels or fanfold. In addition, the labels can be dispensed.

Label printer		MACH	14.3S	MAC	H 4S
Printable resolution	dpi	203	300	300	600
Print speed	up to mm/s	300	300	300	150
Print width	up to mm	104	108.4	105.7	105.7
Label height	from mm		1	2	



### 1.3 Type C with cutter

for printing on all materials that are wound on rolls or reels or fanfold. From 12 mm in height, the labels and continuous materials can be cut.

Label printer	MACH	14.3S	MAC	H 4S	
Printable resolution	dpi	203	300	300	600
Print speed	up to mm/s	300	300	300	150
Print width	up to mm	104	108.4	105.7	105.7
Cutting length	from mm		1	2	
Gap height	up to mm		2.	.5	
Cuts/min, without ma		10	00		
Stop print job when			nal cutte s not be	•	

### Accessories



#### 2.16 External rewinder ER4/210

Label winding is either outside or inside. An adapter kit for exact alignment of the external rewinder is included in the delivery.

External rewinder		ER4/210
Material width	up to mm	120
Roll diameter	up to mm	210
Core diameter	mm	40 in cases of a rewind axle or a cardboard core 76 in cases of a cardboard core and an adapter
Winding		outside or inside

### **Details**

#### 1 Cover with a large panoramic window

It can be opened wide. The integrated damping mechanism provides smooth closing. Label stock is visible at any time.

#### 2 Roll holder

The label roll is put onto the holder and, at this, is automatically centered. Materials of different widths can be placed within the box.

#### 3 Ribbon holder

The ribbon is pushed onto the spring-mounted holder and is centered by means of a margin stop and the position indication. The insertion in the print mechanics is simple and comfortable.

#### 4 Print mechanics

It opens at the push of a button and offers easy access.

#### **5** Print heads

All print heads are freely interchangeable. They are automatically detected and calibrated by the CPU. Major data suchas running performance, maximum operating temperature and heat energy are directly stored in the print head. The data can be read at the plant.

#### **6** Gap sensor

It is arranged for labels or punch marks and end of material as well as for print marks in a centered position. In case of multi-track labels, you can switch to a sensor that is shifted 10 mm to the left.

#### Material guide


With the lateral retaining wheel the width is adjusted. At this, the labels are automatically centered.

#### **1** Reflective sensor

Labels and end of material as well as print marks are identified by the slideable sensor.

### Print roller DR4

It can be quickly and easily unlocked in few steps for cleaning or replacement. Coating: synthetic rubber



To achieve accurate imprint with slim materials and ribbons slim print rollers are needed. These prevent from print roller wear, print head contamination and errors during material feed.

#### Peel-off function (with "P" type)

The liner tape is lead down behind the operation panel. The label separates from the liner tape on the peel-off edge. In terms of application safety, label peel-off has to be tested.



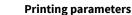
### Operation panel

#### Intuitive and easy operation with self-explanatory symbols to configure the device setups

- 1 LED signal: Power ON
- 2 Status bar: Data reception, Record data stream, Ribbon pre-warning, SD memory card / USB memory stick plugged, WLAN, Ethernet, USB Slave, Time
- 3 Printer status: Ready, Pause, Number of printed labels per print job, Label in peel-off position, Awaiting external start signal
- Operation
  - Cutter: cutting Tear-off or peel-off mode: print label
  - Jump to menu
  - Reprint last label
  - Interrupt and continue print job
  - Stop and delete all print jobs
  - Label feed













**Print position Y** 



**Print speeds** 

## External operation panel

If the operation panel of a printer cannot be accessed, an additional external one can be plugged.

Same functionality as on the printer Landscape or portrait mode Operability as desired on the external operation panel or on the printer

Printer connectivity: USB 2.0 Hi-Speed device

- 1 LED: Power ON
- USB port to plug a service key or a memory stick, to transfer data to the IFFS memory
- 3 Connecting USB cable for power supply cab provides specified cables. Lengths are 1.8 m to 16 m.



### Interfaces on the back of the device



- 1 Slot for a SD memory card
- 2 x USB host to connect a Service Key, USB stick, keyboard, barcode scanner, USB WLAN stick, external control panel WLAN hotspot or infrastructure mode: In hotspot mode it is possible to directly connect a mobile device with the printer via WLAN.
- 3 USB 2.0 Hi-speed device to connect a PC
- 4 Ethernet 10/100 Mbit/s
- 5 RS232C 1,200 to 230,400 baud/8 bit

# Technical data

					● typical ○ possible	■ standard □ op	
Label printer Type		MACH 4.3S MACH 4		:H 4S			
Material feed				cent	ered		
Printing	Thermal transfer		•	•	•	•	
nethod	Thermal direct		•	•	0	-	
rintable resolution		dpi	203	300	300	600	
rint speed		up to mm/s	300	300	300	150	
rint width		up to mm	104	108.4	105.7	105.7	
tart of printing	Distance to locating edge	mm		cent	ered		
Material <sup>1)</sup>							
aper, cardboard,			•				
	PI, PVC, PU, acrylate, Tyvec			_		_	
hrink tubes	ready-for-use		•	•	•	•	
extile tapes			•	•	•	•	
acking	on rolls, reels, fanfold		•		•	•	
	Roll diameter	up to mm		20			
	Core diameter	mm		38.1			
. 1 1 .	Winding			outside (			
abels	Width	from mm		5 - 3			
	Height excl. label backfeed	from mm			5 n		
	incl. label backfeed	from mm		1			
	Peel-off, single cut Thickness	from mm					
iner material	Width at core diameter 38 mm	mm		0.03 9 - 1			
mei material		mm		25 - 1			
	Thickness 76 mm	mm mm		0.03 -			
ontinuous material	Width at core diameter 38 mm	mm					
76 mm mm			5 - 120 25 - 120				
	Thickness	mm		0.03			
	Weight (cardboard)	up to g/m²		18			
hrink tubes	Width ready-for-use	up to g/m					
Thickness up to mm		120 1.1					
ibbon²)	Ink side	up to min					
IIDDOII ·	Roll diameter	up to mm	outside or inside 72				
C	Core diameter	mm	25,4				
	Variable length	up to m	360				
	Width	mm	25 - 114				
Printer sizes and we				25	117		
Vidth x Height x Dep		mm		240 x 31	17 v 435		
Veight	•••	kg		210.00			
abel sensor indicat	ing the position				,		
Sap sensor	ge position	for	labels or punch marks	and end of material, print m	arks on transparant mater	ials	
Reflective sensor	reflex from below	for		rial, print marks on non-tra			
istance of sensor	gap	mm	centered or shifted by				
rom centre to locatir		mm		by 56 mm to the left or by 1	0 mm to the right		
Material passage		up to mm	,				
lectronics							
rocessor 32 bit cloc	k rate	MHz		80	00		
lain memory (RAM)		МВ		25			
ata memory (IFFS)		МВ	50				
	memory card (SDHC, SDXC)	up to GB		51			
Battery for time and	date, real-time clock						
ata memory when p	ower is switched off (e.g. serial	numbering)					
nterfaces							
RS232C 1,200 to 230,	400 baud/8 bit						
JSB 2.0 Hi-speed dev	vice to connect a PC						
thernet 10/100 Mbit	/s		LPD, RawIP printing, SOAP web service, OPC UA, WebDAV DHCP, HTTP/HTTPS, FTP/FTPS, TIME, NTP, Zeroconf, SNMP, SMTP, VNC				
x USB host on the b				USB WLAN stick, USB WLAN nner, external control panel			
JSB WLAN stick 2.4 GH			hotspot mode or infra	structure mode			
	z 802.11b/g/n + 5 GHz 802.11a/n/ac		,				
•	n for cutter or peel-off function						
perating data			100 0101110 == 1=1	DEC			
ower supply			100 - 240 VAC, 50/60 Hz	•			
Power consumption	2		Standby < 10 W / typica				
emperature / humic	•		+5 - 40°C / 10 - 85 %, r				
	Stock		0 - 60°C / 20 - 85 %, r				
	Tranchart		–25 - 60°C / 20 - 85 %, r	or condensing			
	Transport				DIC /4 26/6 : ::	.1. 1. 1/ 2011 :: : :	
Approvals	Transport			, cULus, CB, CoC Mexico, CCC	C, BIS (4.3S/C – variations ex	kcluded), BSMI, KC-Mark	
approvals  Operation panel  Colored LCD touch di	·	11				kcluded), BSMI, KC-Mark	

<sup>&</sup>lt;sup>1)</sup> The material specifications are standard values. Applications with small labels, thin, slim, thick and stiff materials as well as strongly adherent labels have to be tested, so is the peel-off function. <sup>2)</sup> The ribbon should at least correspond with the width of the liner material.

 $\blacksquare$  standard  $\square$  option

# Technical data

Setup options	B	5 .	
	Print Labels Ribbon Tear-off Peel-off Cut Interfaces Error	Region: - Language - Country - Keyboard - Time zone Time Display: - Brightness - Power saving mode - Orientation Interpreter	
Status bar			
	Data reception Record data stream Ribbon pre-warning SD memory card plugged USB memory stick plugged	WLAN Ethernet USB slave Time	
Monitoring			
	Ribbon pre-warning End of ribbon Direction of ribbon winding End of material	Periphery error Print head voltage Print head temperature Print head open	
Test routines			
System diagnostics Information display, test printout, analysis	on start-up, including print h Status printout Fonts list List of devices WLAN status	Test grid Label profile List of events Monitor mode	
Status reports	Printout of device settings, e.g. print lengths and servi Device status request by so Display of, e.g., network en barcode errors, periphery e	ce hours ftware command ors, no links,	
Fonts			
Font types internally provided	5 bitmap fonts: 12 x 12 dots 16 x 16 dots 16 x 32 dots OCR-A OCR-B	7 vector fonts: AR Heiti Medium GB-Mono CG Triumvirate Condensed Bold Garuda HanWangHeiLight Monospace 821 Swiss 721 Swiss 721 Bold	
to be stored	TrueType fonts		
Character sets	Windows-1250 to -1257 DOS 437, 737, 775, 850, 852, EBCDIC 500 ISO 8859-1 to -10 and -13 to WinOEM 720 UTF-8 MacRoman DEC MCS KOI8-R	-16	
	Western European Eastern European Chinese simplified Chinese traditional Thai	Cyrillic Greek Latin Hebrew Arabic	
Bitmap fonts	Widths and heights 1 - 3 mm Zoom factors 2 to 10 Orientations 0°, 90°, 180°, 27		
Vector / TrueType fonts	Size in width and height 0,9 Variable zoom Orientation 360° in steps of 2		
	bold, italic, underlined, outline, inverse		
Font styles	- depending from the font ty		

Graphics			
Graphic elements	Lines, arrows, rectangles, cir - filled or filled with fading	rcles, ellipses	
Graphic formats	PCX, IMG, BMP, TIF, MAC, GIF	, PNG	
Codes			
1D barcodes (linear)	Code 39, Code 93 Code 39 Full ASCII Code 128 A, B, C EAN 8, 13 EAN/UCC 128/GS1-128 EAN/UPC Appendix 2 EAN/UPC Appendix 5 FIM HIBC	Interleaved 2/5 Ident and routing code of Deutsche Post Codabar JAN 8, 13 MSI Plessey Postnet RSS 14 UPC A, E, E0	
2D and stacked codes	DataMatrix DataMatrix Rectangle Extens QR code Micro QR code GS1 QR code GS1 DataMatrix PDF 417 Wrs MaxiCode GS1 DataBar Aztec Codablock F Dotcode RSS 14 truncated, limited, st All codes are variable in term modular width and ratio; ori check digit, plain text printo are options depending from	cacked, stacked omni-directional ns of height, ientations 0°, 90°, 180°, 270° ut and start / stop code	
Software			
Label software	cablabel S3 Lite cablabel S3 Viewer cablabel S3 Pro cablabel S3 Print		
Also running with	CODESOFT Loftware Spectrum NiceLabel BarTender		
Stand-alone operation			
Windows printer drivers for	Windows 10 Windows 11 Certification WHQL in prepa	Server 2016 Server 2019 Server 2022 ration	
Apple printer drivers	pple printer drivers Mac OS X 10.6 or any later release		
Linux printer drivers	CUPS 1.2 or any later release		
Programming			
Integration	SAP Database Connector		
Administration	Printer control Configuration in Intranet and Internet		

cab uses free and Open Source Software in its products. For information see **www.cab.de/opensource** 

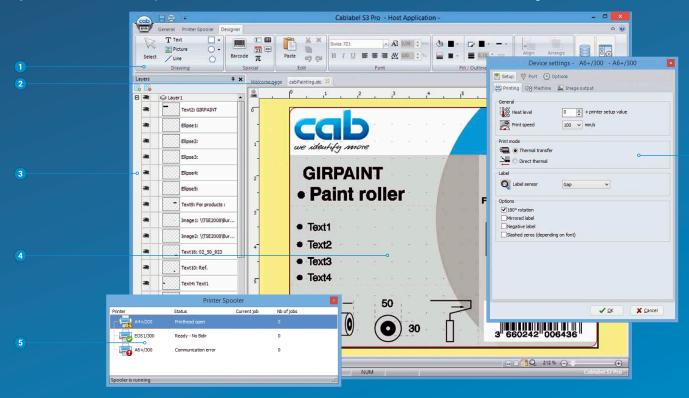
## Label software cablabel S3

#### Designing, printing, administrating with cablabel S3

cablabel S3 opens up the full potential of cab devices.

First of all, the label must be designed. Only when it comes to printing it has to be decided whether the label shall be processed on a label printer, a print and apply or marking laser system.

cablabel S3 is of a modular design which makes it adaptable to requirements step by step. To support functions like native JScript programming, elements such as the JScript Viewer are embedded as plug-ins. The designer user interface and the JScript code are synchronized in real time. Special functions like the Database Connector or barcode testers can be integrated.



- Toolbar
   to create different label objects
- 2 Tabs
  to quickly switch from one running label design to another
- 3 Layers to administrate different label objects

- Designer simplifies the design and displays the label WYSIWYG
- 5 **Printer spooler**to monitor all print jobs and the state of the printer
- 6 **Drivers**for setting and the communication with devices

## Printing in stand-alone operation

This operating mode is the printer's ability to select and print labels even when it is not connected to a host system.

The label has to be designed with a software such as cablabel S3 or by direct programming with a text editor on a PC. Label formats, texts, graphics as well as database contents are stored on a memory card, a USB memory stick or in the internal IFFS memory.

Only variable data are sent to the printer via a keyboard, a barcode scanner, scales or other host systems and/or recalled by the Database Connector from the host and printed.





### Printer control and administration

#### Printer drivers

cab provides drivers to control a printer with software other than cablabel S3.



Free download on www.cab.de/en/support



#### Printer programming

**JScript** 

To control the printer, cab has developed the embedded programming language JScript. See manual for free download at www.cab.de/en/programming

ABC abc Basic Compiler

In addition to JScript and as an integral part of the firmware, it allows advanced printer programming before data are sent to printout. For example, external printer languages can be replaced without interfering in the current print job. Also data from other systems such as a scale, a barcode scanner or PLC can be integrated.

#### Printer integration

Printer Vendor Program

As a partner in SAP's<sup>1)</sup> Printer Vendor Program, cab has developed a replace method to enable easy control of a cab printer via SAPScript from SAP R/3. Only variable data are sent to the printer by the host. Pictures and fonts that had priorly been stored in the local memory (IFFS, memory card, etc.) are merged.

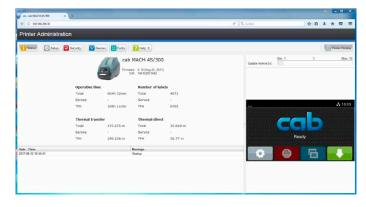


<sup>&</sup>lt;sup>1)</sup> SAP and all corresponding logos are trademarks or registered trademarks of SAP SE

#### Printer administration

Configuration in Intranet and Internet

The HTTP and FTP server integrated in the printer via standard programs like a web browser or FTP clients allows printer control and configuration, firmware updates and memory card administration. Via email or SNMP, the SNMP and SMTP client datagram sends status, warning and error messages to administrators and users. Time and date are synchronized by a time server.



**Database Connector** 

Printers connected to a network may directly access data from a central ODBC or OLEDB-ready database and print it on a label. While printing, data can be rewritten to the database.



# Delivery program

Pos.		Part no.	Printers
1.1	Type B with tear-off edge	5984630 5984631 5984632 5984633	Label printer MACH 4.3S/200B Label printer MACH 4.3S/300B Label printer MACH 4S/300B Label printer MACH 4S/600B
1.2	Type P with peel-off function	5984634 5984635 5984636 5984637	Label printer MACH 4.3S/200P Label printer MACH 4.3S/300P Label printer MACH 4S/300P Label printer MACH 4S/600P
1.3	Type C with cutter	5984638 5984639 5984640 5984641	Label printer MACH 4.3S/200C Label printer MACH 4.3S/300C Label printer MACH 4S/300C Label printer MACH 4S/600C
		Scope of de	livery
Label printer Power cable Type E+F, length 1.8 m Connecting cable USB, length 1.8 m Instructions DE/EN			Type E+F, length 1.8 m cable USB, length 1.8 m
		Provided or	nline
[ 3 [		Configuration Service man Spare parts Programmin	,

https://setup.cab.de/en

Windows 10 Windows 11 Server 2016 Server 2019 Server 2022

Certification WHQL in preparation Apple Mac OS X printer drivers DE/EN/FR Linux printer drivers DE/EN/FR Label software cablabel S3 Lite cablabel S3 Viewer **Database Connector** 

Pos.		Part no.	Wear parts
		5977382.001	Print head 4.3/200
2.1		5977383.001	Print head 4.3/300
2.1	* * *	5977444.001	Print head 4/300
		5977380.001	Print head 4/600
2.2		5984649.001	Print roller DR4
Pos.		Part no.	Extra equipment
2.3		5984223.001	Print roller DR4-M25
2.3			··

Scopes of delivery, design and technical specifications correspond to the date of the printing. Subject to change. The data provided in the catalog do not represent any warranty or guarantee.

Doc		Part no.	Evtra equipment
Pos.			Extra equipment
		6010186	External operation panel
		5907718.850	Connecting cable USB / 1.8 m
2.6		5907730.850	Connecting cable USB / 3 m
		5907750.850	Connecting cable USB / 5 m
	1	5907760.850	Connecting cable USB / 11 m
		5907765.850	Connecting cable USB / 16 m
2.7		5977370	SD memory card
2.8		5977730	USB memory stick
2.9	<b>3</b>	5978912.001	USB WLAN stick 2.4 GHz 802.11b/g/n
2.10		5977731	USB WLAN stick with rod antenna 2.4 GHz 802.11b/g/n+5 GHz a/n/ac
2.12		5948205	Label selection - I/O box
2.13		5550818	Connecting cable RS232 C 9/9 pin, length 3 m
2.14	*	5984648.001	Roll holder
2.15		5984647.001	Ribbon holder
2.16		5540750	External rewinder ER4/210
Pos.		Part no.	Label software
		Bundle	cablabel S3 Lite (Download on cab.de/en)
11.7	5588001 5588100 5588101 5588150 5588151 5588152	5588100 5588101 5588150 5588151 5588152	cablabel S3 Pro 1 WS cablabel S3 Pro 5 WS cablabel S3 Pro 10 WS cablabel S3 Pro 1 add. licence cablabel S3 Pro 4 add. licences cablabel S3 Pro 9 add. licence
	5588002 5588105 5588106 5588155 5588156 5588157	cablabel S3 Print 1 WS cablabel S3 Print 5 WS cablabel S3 Print 10 WS cablabel S3 Print 1 add. licence cablabel S3 Print 4 add. licences cablabel S3 Print 9 add. licences	
		in preparation	cablabel S3 Print Server
11.10		9009950	Programming manual EN, printed copy





# Overview of cab products

Label printers MACH1, MACH2



Label printers EOS 2



Label printers EOS 5



Label printers MACH 4S



Label printers SQUIX 2



Label printers **SQUIX 4** 



Label printers SQUIX 6.3



Label printers SQUIX 8.3



Label printers **XD Q** double-sided




Label printers XC Q two-colored



Print and apply systems HERMES Q



Print and apply systems Hermes C two-colored



Tube labeling systems AXON 1



Print modules PX Q



Labels and ribbons



Label software cablabel S3



Label dispensers HS, VS



Labeling heads



Marking lasers



Laser marking systems



#### USA Germany Taiwan Singapore cab Technology, Inc. cab Technology Co., Ltd. cab Produkttechnik GmbH & Co KG cab Singapore Pte. Ltd. Singapore Chelmsford, MA Taipei Phone +49 721 6626 0 Phone +1 978 250 8321 Phone +886 (02) 8227 3966 Phone +65 6931 9099 www.cab.de www.cab.de/us www.cab.de/tw www.cab.de/en Mexico China South Africa France cab Technologies S.à.r.l. cab (Shanghai) Trading Co., Ltd. cab Technology, Inc. cab Technology (Pty) Ltd. Niedermodern Randburg Phone +27 11 886 3580 Phone +33 388 722501 Phone +52 656 682 4301 Phone +86 (021) 6236 3161 www.cab.de/za www.cab.de/fr www.cab.de/es www.cab.de/cn cab // 820 distribution and service partners in more than 80 countries Licensed cab partner **Norris Print-Tech A/S** Norris Print-ech Sofiendalsvej 81 DK-9200 Aalborg SV Phone +45 98 18 17 77 info@npt.dk www.npt.dk

